KEYED NOTES

1. ROOF SLOPE VARIES BY LOCATION. SEE ROOF PLAN.
2. 3/4" x 3/4" TYPE "F" MTL REVEAL MOLDING @ PERIMETER OF SOFFIT. PAINT TO MATCH STUCCO.
3. 3/4" x 1" HIGH TYPE "T" MTL REVEAL MOLDING. PAINT TO MATCH STUCCO.
4. REPLACE EXISTING GUTTER & EAVE AT AREA OF INTERSECTION WITH ADDITION. PROVIDE END CAP AT GUTTER.
5. PROVIDE 4" x 4" DOWNSPOUT FROM EXISTING ROOF GUTTER TO GUTTER AT ADDITION.
6. PARTITION TYPE OCCURS AROUND WINDOW ONLY FOR OPENING REINFORCEMENT. SEE STRUCTURAL DRAWINGS.
7. FINISH GRADE VARIES. SEE CIVIL DRAWINGS.

GRAPHIC SCALE

0 1' 2' 3'

3/4" = 1'-0"

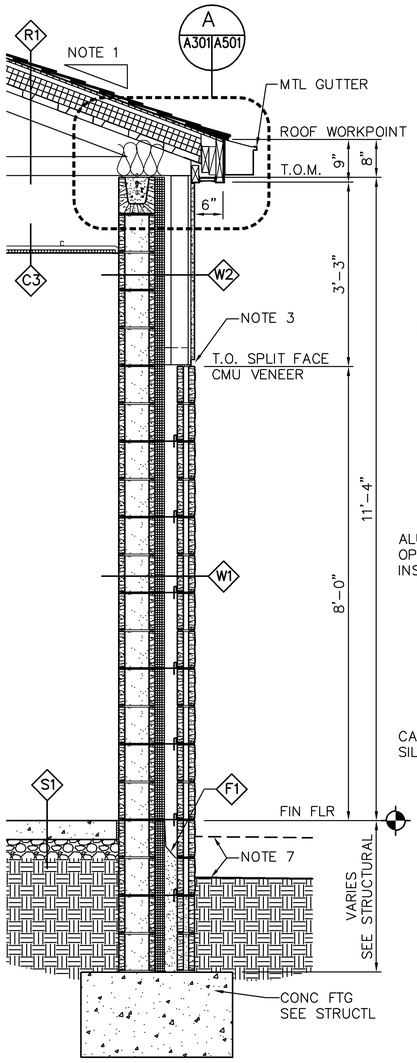

A TYP WALL SECTION
A201 A301 A202
SCALE: 3/4" = 1'-0"

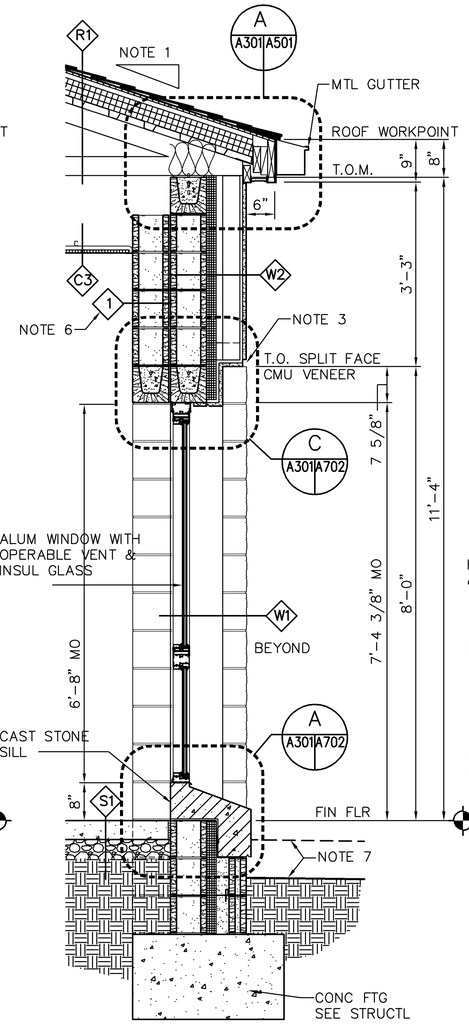

B TYP WALL SECTION @ WINDOW
A201 A301 A202
SCALE: 3/4" = 1'-0"

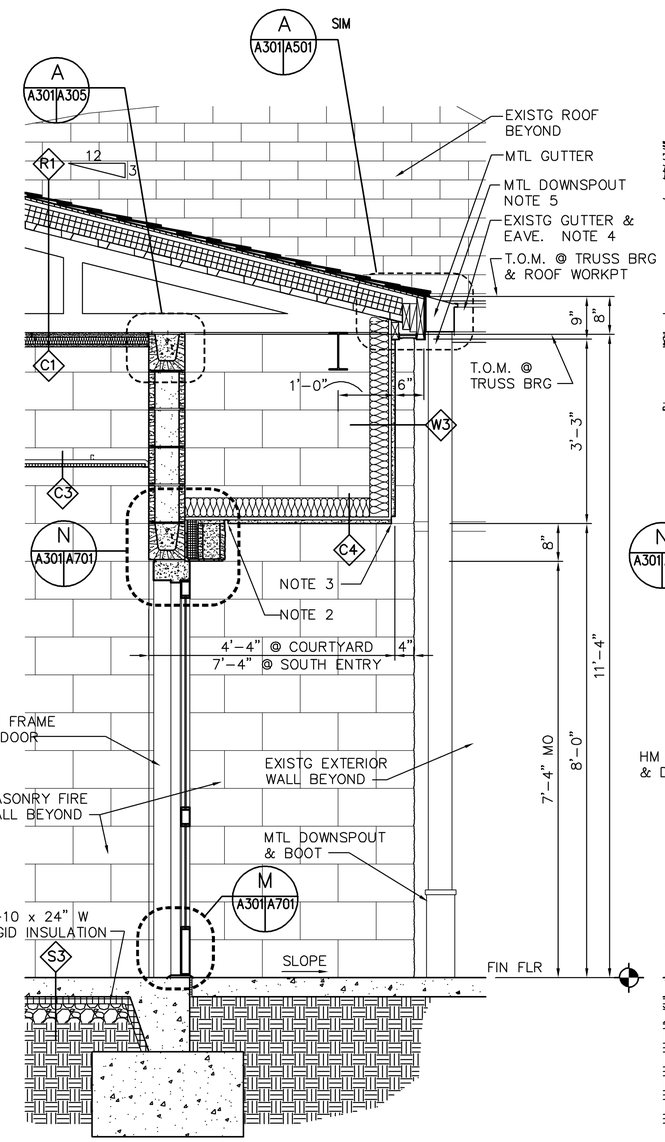

C WALL SECTION @ ENTRY
A201 A301 A202 A502
SCALE: 3/4" = 1'-0"

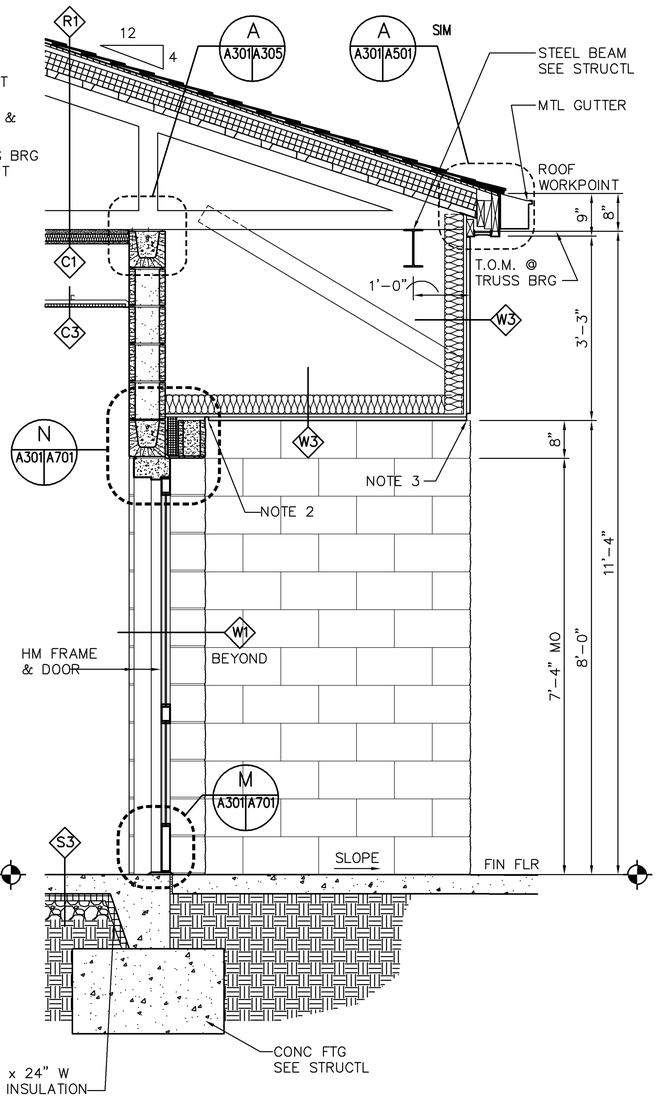

D WALL SECTION @ ENTRY
A201 A301
SCALE: 3/4" = 1'-0"

US ARMY CORPS
OF ENGINEERS
SAVANNAH

SYMBOL	DESCRIPTION	DATE	BY

DESIGNED BY: SCD
DWN BY: SCD/JDA
CKD BY: SCD
SUBMITTED BY: ____
FILE NAME: ____
SIZE: 34x22
PLOT SCALE:
PLOT DATE:
DATE: 25 JAN 2010
SOLICITATION NO.: W912HN-09-R-0018
CONTRACT NO.: ____
CATEGORY CODE: 730-46-01

U. S. ARMY ENGINEER DISTRICT
CORPS OF ENGINEERS
SAVANNAH DISTRICT

LS3P ASSOCIATES LTD.
205 ½ KING STREET
CHARLESTON, SC 29401

ALBRITTON JUNIOR HIGH SCHOOL ADDITION
FT BRAGG NORTH CAROLINA

WALL SECTIONS

PLATE
REFERENCE
NUMBER
A-301
SHEET 47